4.3-inch Operator Interface **HG1G Series**





OPERATOR INTERFACE PART NUMBERS

Display screen	Operation Style	Communication	Bezel color	Part Number
4.3-inch TFT color LCD	Touchecreen (analog	COM LAN	Black	HG1G-4VT22TF-B
65,536 colors	Touchscreen (analog resistive)	USB 1 USB 2	Silver	HG1G-4VT22TF-S

SPECIFICATIONS

General Specifications

Gen	General Specifications			
	Rated Power Voltage	12-24V DC		
Electrical Specifications	Power Voltage Range	10.2 to 28.8V DC		
	Power Consumption	8W maximum 4W maximum when not using USB interface (USB2)		
	Allowable Momentary Power Interruption	10ms maximum (voltage 20.4 to 28.8V DC) 1ms maximum (voltage 10.2 to 20.4V DC)		
쁣	Inrush Current	40A maximum		
	Dielectric Strength	1,000V AC, 10mA, 1 minute between power and FG terminals		
	Operating Temperature	-20 to +55°C (no freezing)		
	Operating Humidity	10 to 90% RH (no condensation)		
8	Storage Temperature	-20 to +70°C (no freezing)		
tio	Storage Humidity	10 to 90% RH (no condensation)		
lica	Pollution Degree	2		
Environmental Specifications	Vibration Resistance	5 to 8.4Hz amplitude 3.5 mm, 8.4 to 150Hz, acceleration 9.8m/s² 10 cycles (100 minutes) on each of three mutually perpendicular axes		
nmen	Shock Resistance	147m/s², 11ms 5 shocks on each of three mutually perpendicular axes		
Enviro	Noise Immunity	Fast transient/burst test, Power terminals: ±2kV, Communication line: ±1kV (IEC/EN 61131-2, IEC/EN 61000-4-4)		
	Electrostatic Discharge	Contact ±6kV, air ±8kV (IEC/EN 61131-2, IEC/EN 61000-4-2)		
	Corrosion Immunity	Free from corrosive gases		
	Mounting	Panel mounting (panel thickness: 1.0 to 5.0mm)		
Structure	Degree of Protection	IP66F/IP67F (IEC 60529, JIS C0920) (see JIS C 0920 Annex 1 for "F") (front part when mounted) *1 IP65F/IP67F when panel thickness is below 1.5mm TYPE 4X TYPE 13 *2, Class I Div 2		
03	Dimensions	128 W ×102 H × 31.8 D mm		
	Weight (approx.)	300g		
• Do n	of use the HG1G in an env	groupport subject to strong ultraviolet rays, otherwise the LCD quality will deteriorate		

- Do not use the HG1G in an environment subject to strong ultraviolet rays, otherwise the LCD quality will deteriorate.
- *1: Protection degree of the front surface after mounting. Operation not guaranteed.
- *2: Operation not guaranteed under environments using certain types of oils.

PRODUCT DESCRIPTION

The super-bright, compact 4.3-inch HG1G has most of the features and functionalities found in a larger screen, including monitoring and control via PC, tablet or smartphone. It supports multiple protocols simultaneously, FTP Server function and best-in-class LED backlight life of 70,000 hours. HG1G can be mounted in portrait or landscape to fit your needs. It also supports a wide range of operating temperatures from -20 to 55 degrees C, and is rated IP66F/67F, Type 4X & Type 13, and Class 1 Div 2. It's flexible and small enough to fit in a tight space, and priced to fit a tight budget.

KEY FEATURES

- Supports up to four protocols simultaneously
- Remote monitor and control
- FTP Server Function
- Operating temperatures: -20°C to 55°C
- 65,536 colors with 800cd/m²
- 480 x 272 Pixel Resolution
- LED backlight lifespan: >70,000 hours
- Portrait or landscape mounting
- Rated power voltage: 12-24V DC
- Two Serial ports, 2 USB ports and an Ethernet port
- IP66F/IP67F, Type 4X, Type 13, Class 1 Div 2

SPECIFICATIONS (CON'T)

Display Specifications

Display	TFT color LCD
Color/Shade	65,536
Effective Display Area	95.04 W × 53.836 H mm
Display Resolution	480 W × 272 H pixels
View Angle	Right and left 70°, up 60°, down 65°
Backlight	White LED
Backlight Life	70,000 hours *1
Brightness	800cd/m ² *2
Brightness Adjustment	32 levels
Backlight Replacement	N/A

^{*1} Backlight life refers to time until the brightness reduces by half. It is an expected value after use at 25°C and not guaranteed. Actual backlight life depends on the operating environment and conditions.

Operation Specifications

Switching Element	Analog resistive membrane	
Operating Force	3N maximum	
Mechanical Life	1,000,000 operations	
Acknowledgement Sound	Electronic buzzer	

Function Specifications

Screen Types	Base screen, popup screen, system screen		
No. of Screens	Base screen: 3,000 max. Popup screen: 3,015 max.		
User Memory	12MB (including expansion fonts)		
Parts	Bit Button, Word Button, Goto Screen, Print Button Key Button, Multi Button, Keypad, Selector Switch, Potentiometer, Numerical Input, Character Input, Pilot Lamp, Multi-State Lamp, Picture Display, Message Display, Message Switching Display, Alarm List Display, Alarm Log Display, Numerical Display, Bar Graph, Trend Chart, Pie Chart, Meter, Calendar, Bit Write Command, Word Write Command, Goto Screen Command, Print Command Screen Script Command, Multi Command, Timer		
Calendar	Year, Month, Day, Hour, Min., Sec., Day of Week ±90 sec per month (at +25°C)		
Power Failure Backup Data	Calendar, log data, keep internal relay, keep internal register		
Battery	Recommended replacement time: every 5 years (at +25°C)		

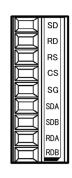
Interface Specifications

interface opecinications				
		Electrical Characteristics	EIA RS232C compliant	
	320	Transmission Speed	1200, 2400, 4800, 9600, 19200, 38400, 57600, 115200, 187500 bps	
	RS232C	Synchronization	Asynchronous	
Serial	<u>~</u>	Communication Method	Half or full duplex	
Interface		Control System	Hardware control or none	
1 (COM1)	RS422/485	Electrical Characteristics	EIA RS422/485 compliant	
*1		Transmission Speed	1200, 2400, 4800, 9600, 19200, 38400, 57600, 115200, 187500bps *2	
		Synchronization	Asynchronous	
		Communication Method	Half or full duplex	
		Control System	None	
	Connector		Detachable 9-pin terminal block	
Ethernet	Interface Connector		IEEE802.3u (10BASE-T/100BASE-TX compliant	
Interface (I			Modular connector (RJ45)	
USB Interfac		Interface	USB 2.0 high speed (480Mbps)	
(USB1)		Connector	USB Type Mini-B connector	
USB Interf	ace	Interface	USB 2.0 Full speed (12Mbps)	
(USB2)		Connector	USB Type Mini-A connector	

^{*1:} RS232C and RS 422/485 can be used simultaneously. *2: 187,500bps available only with SIEMENS SIMATIC S7-300/400 series (MPI port direct connection).

Serial Interface Terminal Arrangement

Name	1/0	Function	Communication Type
SD	OUT	Send Data	
RD	IN	Receive Data	Deagae
RS	OUT	Request to Send	RS232C
CS	IN	Clear to Send	
SG	_	Signal Ground	RS232C, RS422/485
SDA	OUT	Send Data (+)	
SDB	OUT	Send Data (-)	RS422/485
RDA	IN	Receive Data (+)	110422/400
RDB	IN	Receive Data (-)	



ACCESSORIES

Software and Cable Part Numbers

Name	Part No. (Ordering No.)	Package Quantity	Description
Application Software	SW1A-W1C	1	Automation Organizer Software Suite (includes WindO/I-NV4)
USB Maintenance Cable	HG9Z-XCM2A	1	USB Programming Cable USB-miniB
PLC Connection Cable *1	FC6A-KC1C	1	Communication cable between IDEC HMIs and FC6A (RS232/RS485)

^{*1:} For the applicable connection cable to connect with the PLC of other than IDEC, refer to WindO/I -NV4 External Device Setup Manual included in the system configuration software Automation Organizer. The manual is also available on IDEC's website.

Maintenance Part Numbers

	Name	Part No. (Ordering No.)	Package Quantity	Description
Mounting Clip		HG9Z-4K2PN04	4	Two clips are supplied with HG1G.
Serial Interface Connector (detachable 9-pin terminal block)		HG9Z-XT09V	1	One plug (terminal block type) is supplied.
Replacement Battery		HG9Z-XR1	1	Lithium battery CR2032 (one battery is supplied)
USB Cable Lock Pin		HG9Z-XU1PN05	5	Used to lock USB cable (for USB1, USB2). Two pins are supplied with HG1G.
Protective Sheet *2	(Size: 121.6 × 95.6mm, thickness: 0.188mm)	HG9Z-1D4PN05	5	For 4.3 inch (5 pcs/pack) (used to protect the LCD)


^{*2:} The protective sheet is UV resistant, however, resistance against direct sunlight in outdoor usage is not guaranteed. Used to protect the display screen.

^{*2} Brightness of LCD when operating condition is 25°C.

STARTER KITS

Part Numbers	Description
SMARTTOUCH-1G-B	HMI Kit - HG1G TFT 65K COLOR BLK Bezel, Power Supply, Software, and Programming Cable
KIT-FC6A-16-RA-HG1G	PLC/HMI Kit - FC6A 16IO 100–240V AC Relay Output, and HG1G TFT LCD black bezel, Power Supply, Software and cables
KIT-FC6A-16-RC-HG1G	PLC/HMI Kit - FC6A 16IO 24V DC Relay Output, and HG1G TFT LCD black bezel, Power Supply, Software and cables
KIT-FC6A-24-RA-HG1G	PLC/HMI Kit - FC6A 24IO 100–240V AC Relay Output, and HG1G TFT LCD black bezel, Power Supply, Software and cables
KIT-FC6A-24-RC-HG1G	PLC/HMI Kit - FC6A 24IO 24V DC Relay Output, and HG1G TFT LCD black bezel, Power Supply, Software and cables

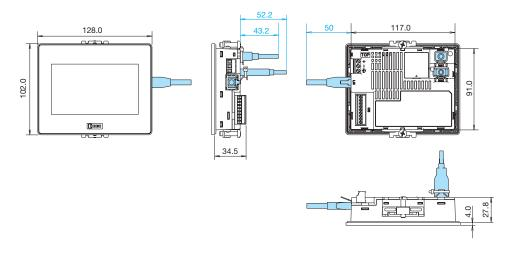
HARDWARE



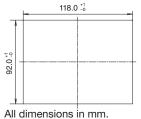


No.	Name	No.	Name
1	Display	5	Ethernet Interface (LAN)
2	Touchscreen	6	USB Interface (USB1)
3	Power Supply Terminal	7	USB Interface (USB2)
4	Serial Interface (COM)	8	Battery Cover

DIMENSIONS



Panel Cut-out



Panel thickness: 1.0 to 5.0mm

- Dimensions in blue show the mounting dimensions of the cable.
 Dimensions in the figure vary depending on the type of cable connected.
 Install the HG1G into a panel cut-out by tightening the two mounting clips (supplied) to a torque of 0.2 to 0.3 N·m.
 Do not use excessive force to tighten, otherwise the HG1G may be distorted. Also waterproof characteristics may be lost.

COMPATIBLE PLCS

Manufacturer	Series
	MICROSmart
	SmartAXIS Pro/Lite
IDEC	MICROSmart (Ethernet)
	SmartAXIS Pro/Lite (Ethernet)
	MELSEC-A (link unit)
	MELSEC-QnA (link unit)
	MELSEC-Q (link unit)
Mitsubishi	MELSEC-Q (Ethernet)
	MELSEC-FX
	MELSEC-FX (Ethernet)
	SYSMAC-C
	SYSMAC-CS
	SYSMAC-CJ1
OMRON	SYSMAC-CJ2
	SYSMAC-CP1
	SYSMAC (Ethernet)
	PLC-5 (Half Duplex)
	SLC-500 (Half Duplex)
	MicroLogix (Full Duplex)
	ControlLogix (Full Duplex)
	CompactLogix (Full Duplex)
	FlexLogix (Full Duplex)
Allen-Bradley	ControlLogix (Ethernet/IP, Ethernet/IP [Logix Native Tag])
	CompactLogix (Ethernet/IP, Ethernet/IP [Logix Native Tag])
	PLC-5 (Ethernet/IP)
	SLC 500 (Ethernet/IP)
	MicroLogix (Ethernet/IP)
	S7-200
	S7-300 (connects to CPU)
SIEMENS	\$7-300 (link unit)
OILIVILIVO	\$7-400
	\$7-1200 (Ethernet)
	KV-700/1000/3000/5000
	KV Nano
Keyence	K7
Royonoo	KV
	KV (Ethernet)
	S10mini
Hitachi	S10V
	TOYOPUC-PC2J
JTEKT	TOYOPUC-PC3J
Toshiba Machine	TC200
Works	TCmini
	Series90-30
GE Fanuc Automation	VersaMax

Manufacturer	Series
Schneider Electric	Twido
Modicon	Modbus RTU Master
	Modbus RTU Slave
	Modbus ASCII Master
	Modbus TCP Client
	Modbus TCP Server
Panasonic	FP Series
Yaskawa Electric	MP
	MP (Ethernet)
Коуо	DirectLOGIC 05
	DirectLOGIC 06
	DirectLOGIC 205
	KOSTAC SZ
	KOSTAC SU
	KOSTAC SU (Ethernet)
Fanuc	Power Mate
	Series
Yokogawa Electric	FA-M3
	FA-M3 (Ethernet)
Fuji Electric	FREX-PC
	MICREX-F
	MICREX-SX
	MICREX-SX (Ethernet)
Toshiba	PROSEC T Series
	V Series
LS Industrial Systems	MASTER-K
VIGOR	VB
	VH
Emerson	FloBoss
Equipment Systems	EH (Ethernet)

