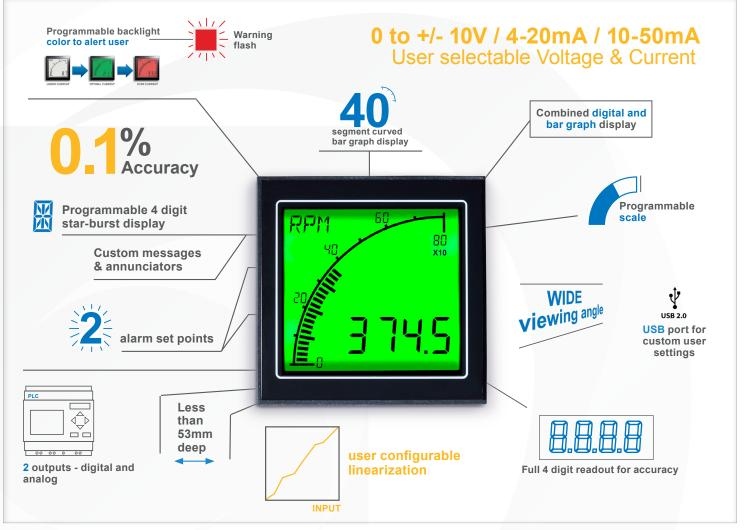


Process Meter For a range of industrial applications



Easy to Use. Easy to Read.



Featuring an acclaimed easy-to-read display and a versatile set of inputs, the Process Meter takes the APM into a wide range of new industrial applications.

The programmable scale and custom annunciators mean users can tailor the meter to display their critical parameters exactly how they want, while the dynamic backlighting, in conjunction with setpoints, means operators are visually alerted when a parameter is out of range. The two outputs can be used to control other systems in the process, meaning the APM Process Meter is much more than just a display.

Trumeter's innovative technology brings a greater level of accuracy to the APM range through input signal optimization. By using this technology, accuracy of 0.1% or better is now achieved, allowing for more precise measurement, display and control. Non-linear sensors, such as thermocouples and pressure transducers, can also be used thanks to the new APM Configurator application that allows the user to configure upto 20 points in a non-linear conversion table.

Go to www.trumeter.com/apm for further information



Fluid Level Application

The APM Process Meter is used to display the volume of fluid in the tank. The 4-20mA analog output from the fluid level sensor is scaled to gallons, and the custom annunciator set to "Gal", all via the easy-to-use software application. High and low setpoints are configured so that the normal green display will flash red when the tank is too full or empty, thereby alerting the operator. Additionally the APM digital outputs are integrated in to the tank pumping system and the tank is automatically drained or filled if the setpoints are exceeded.

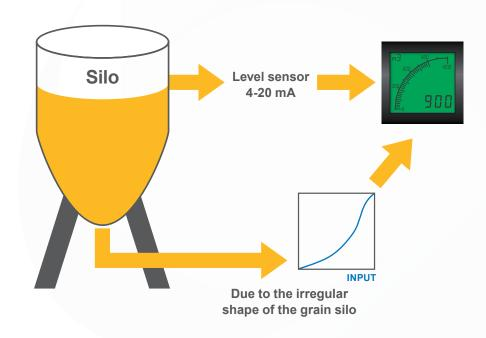
Tank



The APM Process Meter is used to display the volume of material in the silo, using the analog output from a level sensor.

The signal from the sensor is scaled to measure cubic meters, and the annunciator customised to m³, all via the easy-to-use software. Due to the irregular shape of the silo, the 20-point linearization table is used to correct the non-linear signal from the sensor.

The displayed value accurately shows the volume in the silo. High or low setpoints can be set, and the APM can be integrated into other systems for process control.



Fluid level sensor 4-20 mA





Key Features

Large multi-format display that incorporates:

- 40 segment bar graph display
- Large 4-digit display
- · Separate Starburst display area for annunciators, custom messages and alarm information
- Dynamic backlight color

Programmable:

- Display Range (Both Min & Max Values)
- Custom annunciators
- · User-selectable backlight color and intensity
- Two independent alarm set-points
- · Two independent outputs
- 4-20mA analog retransmission output

INPUT	VOLTAGE	CURRENT		
Range (DC)	0 to +/-10VDC	0 - 50mA		
Impedance	100ΚΩ	15Ω		
Accuracy	0.1% of input or 5mV whichever is greater	0.01% of input or 5uA whichever is greater		
ENVIRONMENTAL				
Temperature - operating	-10 to +60°C			
Temperature - storage	-40 to -	+70°C		
IP rating (from the front)	IP65			
POWER SUPPLY				
Nominal Input (AC or DC)	12-24 VAC/VDC			
Max Power	1.6W			
DISPLAY				
Number of digits	4			
Digit height	12mm [[0.47"]		
Number of message characters	4			
Message character height	6mm [0	.236"]		
Backlight colors	Red, Green, White			
LCD display	Positive or Negative			
OUTPUTS				
Max voltage	34	V		
Max current	500	mA		
Analog output	4-20	mA		
CERTIFICATION	UL and c	UL, CE		
Part Numbers:				

Part Numbers:

Part APM-PROC-APO **APM-PROC-ANO** 022128-01

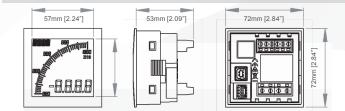
Description

APM PROCESS METER, POSITIVE LCD WITH OUTPUTS APM PROCESS METER, NEGATIVE LCD WITH OUTPUTS **USB** Cable

Visibility:

- · User-adjustable backlight brightness and color
- Large display
- Wide viewing angle (horizontal and vertical)
- Custom annunciators

Dimensions:



Panel cutout: 68mm x 68mm [2.68" x 2.68"] as per DIN43700/IEC61554

Easy To Use Software

Just plug into any USB port on your PC, run the freely available APM Configurator application and you're off. No drivers required.

nput Signal		Alarm 1 Alarm 2 Backlight Response	Scale	e
Display Range	Input Source	Number of table data points		iput Outpu
		-0	1 4	
Auto ranging	Voltage	2 5 10 15 20	2 1	
Fixed	Current	2 3 10 13 20	3 2	200 200
Min 0 Max 100		Output		
Display Peak Bar Peak Hold				
reak hold				
Quick Set-up	Limit Decimal Places			
Quick Set-up				
	@ 3/0.000			
0 to 10V -10 to 10V	3 (0.000) 2 (0.00)	Input		
	© 2 (0.00)	Input		
0 to 10V -10 to 10V	 2 (0.00) 1 (0.0) 	Input		
0 to 10V -10 to 10V	© 2 (0.00)	Input		
0 to 10V -10 to 10V	 2 (0.00) 1 (0.0) 	Input		

USTED USTED Open-type Measuring and Testing Equipment E499787

By Request: Modbus connectivity

APM-PROC-APS **APM-PROC-ANS** APM RATE METER, POSITIVE LCD WITH MODBUS APM RATE METER, NEGATIVE LCD WITH MODBUS



Trumeter (The Americas) 6601 Lyons Rd, Suite H-7 Coconut Creek, Florida FL 33073, USA Tel: +1 954 725 6699 Email: sales.usa@trumeter.com

Pilot Mill

Alfred Street Bury, BL9 9EF Tel: +44 161 674 0960 Email: sales.uk@trumeter.com

Asia Pacific Distributor Innovative Design Technologies Sdn. Bhd Lot 5881, Lorong Iks Bukit Minyak 1 Taman Perindustrian Iks, 14000 Bukit Tengah Penang, Malaysia Web: www.idtworld.com Tel: + 604 5015700 Email: info@idtworld.com